

CUBE-B

			Origin	Lifetime
TCI	ITALY	CREE	USA	50000

Product Description

Cube is a surface mounted luminarie filled witharchitectural design to meet the designers requirements with complete LED solution


Basic Data

Material	Die Cast Aluminum			
Finishing	Electrostatic Painting			
Optics	Lens			
Weight	980 gm			
IP	40			
IK	08			
Suspension	Track Mounted			
Additional Data				

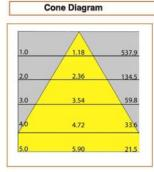
Specifications

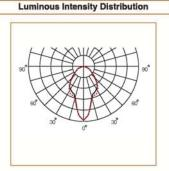
Art No.	WAT	ССТ	CRI	LED	Ang	le TL	Ø	
73800-PL-	15	3000	75	7	61	904	_	
73801-DI -	15	5000	75	7	61	1204		

Dimensions



Light Distribution





All Luminaries are electrical tested & protection tested according to the standard (IEC 598)